75009743

DATA SHEET

Valid from: 25.02.2019

EPIC® ULTRA Kit H-B 24 BP AG



Description

- Optimally matched components.
- H-BE inserts with push-in termination up to 2.5 mm² connection cross-section.
- The possibility of using higher voltages and currents as well as high reliability characterizes the EPIC® H-BE series.
- EPIC® ULTRA housings are universally applicable due to their high corrosion resistance and high protection against environmental influences.
- Reduced order costs. No wrong orders.



Components

Item number of the combination 75009743

Housing EPIC® ULTRA H-B 24 AG (70250222) Insert EPIC® H-BE 24 BP (44423207)

General characteristics

Insert H-BE 24
Gender Female
Connection type Push-in

Connection cross-section0.14 - 2.5 mm²Number of contacts24 + PEContact diameter2,5 mmMating cycles500

Temperature range -40°C to +100°C, short-term up to +125 °C

Housing Panel mount base

Cable entry Cable gland Clamping range Screen contacting Diameter above cable braiding -

Locking Double lever

Protection (DIN EN 60529) IP 65 (mated and latched)
Protection (NEMA 250/UL50E) 4, 4X and 12 (mated and latched)

Electrical characteristics

Rated voltage, IEC 500 V
Rated impulse voltage 6 kV
Rated current, IEC 16 A
Contact resistance < 3 mOhm

Degree of soiling 3

Materials/Surfaces

Contacts Copper alloy, hard silver plated

Insulating body PA Flammability class according to UL94 V0

Creator: BEGE1/PDP	Dokument: DB 75009743EN	Page 1 of 2
Released: IVSE1/PDP	Version: 02	Page 1 of 3

75009743

DATA SHEET

& LAPP

Valid from: 25.02.2019

EPIC® ULTRA Kit H-B 24 BP AG

Housing

Locking

Housing seal Cable gland Insert

Seal ring

Zinc die cast, nickel plated

Stainless steel NBR, conductive

Standards

Safety standards

Product features according to

IEC 61984

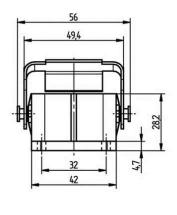
DIN EN 6988

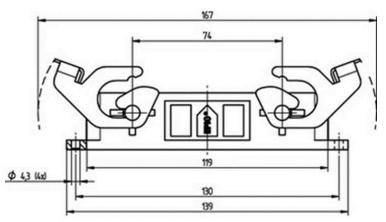
DIN EN ISO 9227, method NSS, duration 480h

DIN EN 60068-2-52, severity level 2

Technical drawings

Housing dimensions




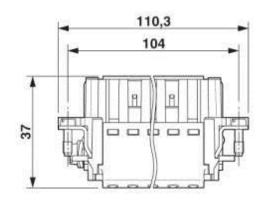


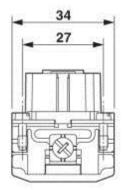
Insert

Pin assignment

Dimensions







Creator: BEGE1/PDP	Dokument: DB 75009743EN
Released: IVSE1/PDP	Version: 02

Page 2 of 3

75009743

DATA SHEET

Valid from: 25.02.2019 **EPIC® ULTRA Kit H-B 24 BP AG**





Good chemical resistance



Large clamping range



Corrosion resistant



Installation time



Optimal strain relief



Required space



Robust



SKINTOP® Integrated Cable Gland



Connectors with standart housing



Waterproof



Temperature resistant

Info

EMC protection, corrosion-resistant, $SKINTOP^{®}$ integrated cable gland Multifunctional insert for versatile appliactions

Application range In EMC-sensitive environments, for fixed and flexible applications (e.g. machiner, wind turbines), construction machinery, electric motor manufacturing

Remark

Photographs are not to scale and do not represent detailed images of the respective products.

Creator: BEGE1/PDP	Dokument: DB 75009743EN	Page 3 of 3
Released: IVSE1/PDP	Version: 02	