25009692

DATA SHEET

Valid from: 18.09.2020

EPIC[®] POWER KIT LS1 A3 5+PE



Description

- Circular connectors for servomotors and power supply
- · High power at smallest installation space
- · Optimal solution for electric motors
- EMC-optimised design
- Safety use in field environment by high protection class



General Characteristics

Series POWER LS 1

Version Angled, rotatable for male contacts

Pin configuration 5+PE
Rated voltage (V) 630 V
Rated impulse voltage 6 kV
Rated current (A) 25 A
Contact resistance < 4 mOhm

Contacts included Yes

Contacts Gold plated brass

Number of contacts 5+PE

Termination methods Crimp termination: 0.5 - 2.5 mm²

Cable clamping range Ø 2,7 mm (4x)

Protection IP 65
Cycle of mechanical operation 500

Temperature range -25°C to +125°C

Degree of soiling 3

Materials and Surfaces

Housing Blue chromated (CrVI free), zinc die-casting

Insert PA Seal FPM

Approvals

UL-File-Number E249137

Standard

Safety Standard IEC 61984; UL 2238; CSA 22.2 182.3



Creator: STKU3/PDP Document: DB25009692EN
Released: IVSE1/PDP Version: 02
Page 1 of 3

25009692

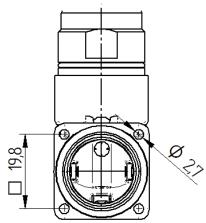
DATA SHEET

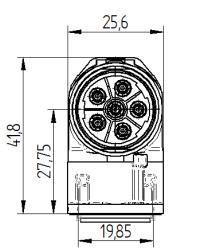
Valid from: 18.09.2020

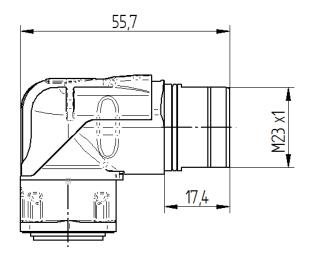
EPIC® POWER KIT LS1 A3 5+PE



Technical Drawings









Good chemical resistance



Corrosion-resistant



Industrial machinery and plant engineering



Maximum vibration protection



Mechanical resistance

Creator: STKU3/PDP	Document: DB25009692EN	Dogo 2 of 2
Released: IVSE1/PDP	Version: 02	Page 2 of 3

25009692 DATA SHEET



EPIC[®] POWER KIT LS1 A3 5+PE





Assembly time



Space requirement



Robust



Waterproof



Wind Energy



Variety of approval certifications

Info

Rotateable with clearly defined adjustment positions

Application range

Plant engineering Servo drives and servo assemblies

Remark

Photographs are not to scale and do not represent detailed images of the respective products.