## 75009643

## **DATA SHEET**

Valid from: 25.02.2019

EPIC® Kit H-BE 10 BS SGR M25



## Description

- Optimally matched components.
- H-BE inserts with screw termination up to 2.5 mm<sup>2</sup> connection cross-section.
- The possibility of using higher voltages and currents as well as high reliability characterizes the EPIC® H-BE series.
- Reduced order costs. No wrong orders.



#### Components

Item number of the combination 75009643

Housing EPIC® H-B 10 SGR M25 (19034100) Insert EPIC® H-BE 10 BS DR (10193000)

#### **General characteristics**

Insert H-BE 10
Gender Female

Connection type Screw termination
Connection cross-section 0.5 - 2.5 mm²

Wire protection Yes
Number of contacts 10 + PE
Contact diameter 2,5 mm
Mating cycles 500

Temperature range  $-40^{\circ}$ C to  $+100^{\circ}$ C, short-term up to  $+125^{\circ}$ C

Housing Surface mount base

Gland body -

Cable entry 1x lateral Locking Double lever

Protection (DIN EN 60529) IP 65 (mated and latched)
Protection (NEMA 250/UL50E) 4 and 12 (mated and latched)

#### **Electrical characteristics**

500 V Rated voltage, IEC Rated voltage, UL 600 V Rated voltage, CSA 600 V Rated impulse voltage 6 kV Rated current, IEC 16 A Rated current, UL 16 A Rated current, CSA 16 A < 2 mOhm Contact resistance

Degree of soiling 3

## 75009643

# **DATA SHEET**

#### Valid from: 25.02.2019

EPIC® Kit H-BE 10 BS SGR M25



## Materials/Surfaces

Contacts Copper alloy, hard silver plated

Insulating body PC Flammability class according to UL94 V0

Housing Aluminium alloy, powder-coated (grey)

Locking Steel, zinc-plated

NBR Housing seal Gland body

## **Approvals**

VDE-Approval, VDE-REG.-Nr. B437 UL File Nummer E75770 **CSA File Nummer** 053004





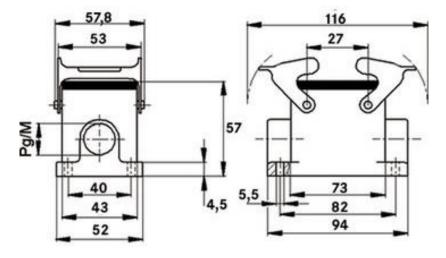


#### **Standards**

Safety standards IEC 61984; UL 1977; CSA-C22.2

## **Technical drawings**

Housing dimensions



Creator: BEGE1/PDP	Dokument: DB75009643EN	Page 2 of 3
Released: IVSE1/PDP	Version: 02	

# 75009643 DATA SHEET

Valid from: 25.02.2019


# EPIC® Kit H-BE 10 BS SGR M25



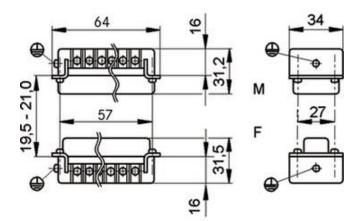
#### Insert

Pin assignment





#### Dimensions





Automation



Industrial machinery and plant engineering



Mechanical resistance



Robust



Waterproof



Temperature-resistant

## Info

Universal, robust metal housings Multifunctional insert for versatile appliactions

## **Application range**

Plant engineering, control engineering, plastics industry, light & sound technology

## Remark

Photographs are not to scale and do not represent detailed images of the respective products.

Creator: BEGE1/PDP	Dokument: DB75009643EN	Page 3 of 3
Released: IVSE1/PDP	Version: 02	